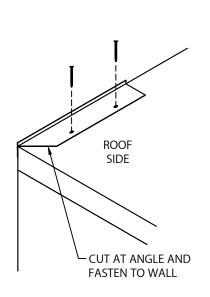
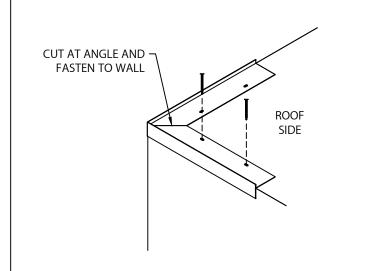
## SECUREDGE ELIMINAILER-T METAL ROOF RETROFITS

FLUTE FILL METAL ROOF VERSION

**INSTALLATION INSTRUCTIONS** 

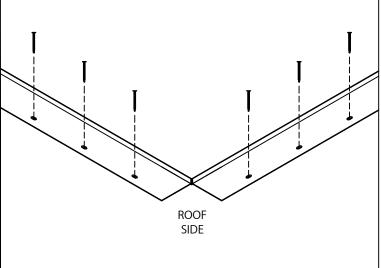




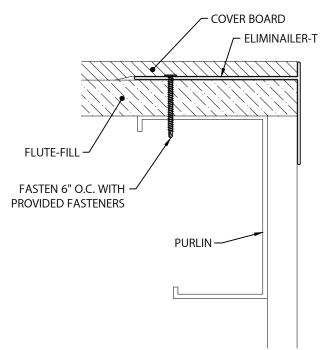
## 1. OUTSIDE MITER FABRICATION CUT A PIECE OF ELIMINAILER T (ANY LENGTH) ON AN ANGLE. FASTEN TO WALL 6" O.C. AT CORNER WITH PROVIDED FASTENERS.

#### 2. OUTSIDE MITER FABRICATION

CUT A SECOND PIECE OF ELIMINAILER T (ANY LENGTH)
ON AN ANGLE TO FORM A COMPLETE MITER. FASTEN
TO WALL AT CORNER WITH PROVIDED FASTENERS 6" O.C.



### TYPICAL INSTALLATION



#### 3. INSIDE MITERS

NO BAR CUTTING IS NEEDED FOR INSIDE MITERS. SIMPLY BUTT FULL SIZE BARS TIGHT INTO CORNER AND FASTEN TO WALL 6" O.C. WITH PROVIDED FASTENERS.



Customer Service 866-458-3537 (Metal-Era) DATE: 04/08/22
DRN BY: MLM

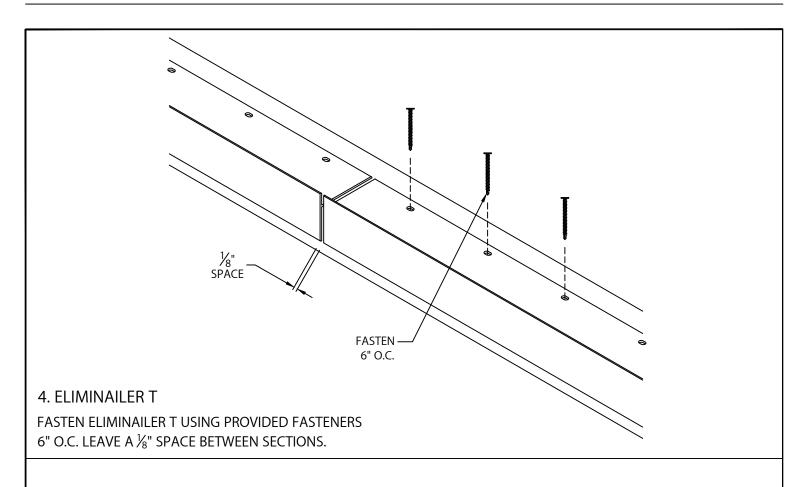
CKD BY: MM

SHT.#<u>1</u> OF \_

DWG# 15118-30070

# SECUREDGE ELIMINAILER-T METAL ROOF RETROFITS

FLUTE FILL METAL ROOF VERSION





Customer Service 866-458-3537 (Metal-Era) DATE: 04/08/22 DRN BY: MLM CKD BY: MM

SHT.#\_2\_OF\_2

DWG# 15118-30070 B