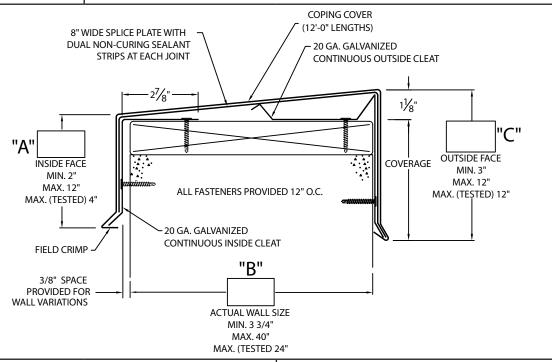


VERSITRIM 200 CONTINUOUS CLEAT COPING

TAPERED



APPROVALS* MATERIAL* Color: _____ ☐ 24 Ga. Galv. Steel ANSI/SPRI/FM 4435/ES-1 22 Ga. Galv. Steel Test Pressures listed in notes Finish: ☐.040" Aluminum MIAMI-DADE COUNTY APPROVED

APPROVED

☐ .050" Aluminum ☐.063" Aluminum □ OTHER: ______

Substrate:	
If substrate is not	☐ Wood
given, wood fasteners	☐ Masonr

fasteners ded.	☐ Masonry
	☐ Metal

QUANTITIES

Lineal Feet (12'-0" Lengths)	Accessory Type* : \square Quicklock (Default) \square Welded (Surcharge)
Linear reet (12 -0 Lengths)	Right Endwall Flashing (Coping Version)
Outside Miter (90°)	
Inside Miter (90°)	Left Endwall Flashing (Coping Version)
Right Endcaps	Right Endwall Flashing (Splice Plate Version)
Left Endcaps	Left Endwall Flashing (Splice Plate Version)

* NOTES

- Actual coping width (in. to in.) is actual wall width plus 5/8"
- Oil canning can occur on larger face heights and wall widths; recommend 22 Ga., .050" or .063" Aluminum for face height over 8" or wall width over 12".
- Unless otherwise noted, fabrication of miters and accessories are furnished standard utilizing a non-penetrating quicklock joint, then factory sealed watertight.
- Welded accessories require a minimum material thickness of .050" Aluminum
- For non-90 miters, see separate print approval
- Product should be installed per provided installation instructions
- ANSI/SPRI/FM 4435/ES-1 test pressures up to 244 psf (Horizontal) 422 psf (Vertical)

PRO.	JECT	INFO
------	------	-------------

١	
	Project Name:
	Architect:
	Roofing Contractor:
	Project Type:
	By selecting this box you have verified and confirmed that dimensions, sizes, and quantities

confirmed that dimension			
products will be installed in strict	SHT#	1	_ of _2

installed in strict accordance with printed instructions.

	- 1	 _
	- 1	

Date: Versico

Customer Service 800-558-2162 (Metal-Era)

DATE: 06/06/22 JJC DRN BY:

CKD BY: __

DWG #: 18011-20968

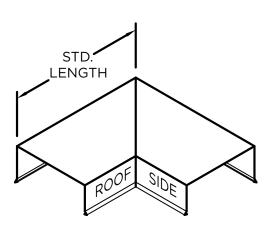


VERSITRIM 200 CONTINUOUS CLEAT COPING

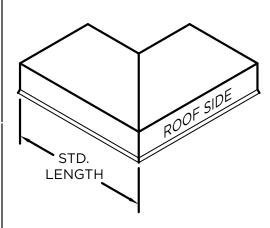
STANDARD ACCESSORIES

18"

ENDCAP (LEFT HAND SHOWN)

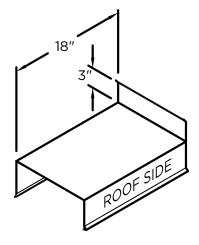


OUTSIDE MITER

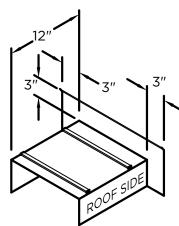


INSIDE MITER

MITER STANDARD LEG LENGTH: WALL SIZE + 9 \(\frac{5}{8}'' = LENGTH \)



ENDWALL FLASHING COPING VERSION (RIGHT HAND SHOWN)



ENDWALL FLASHING SPLICE PLATE VERSION (RIGHT HAND SHOWN) (AVAILABLE ONLY IN .040" WELDED, PAINTED TO MATCH COPING)

NOTES

Additional accessories are available including:

- Transition Miters
- Straight Transition Miters
- "T" Miters
- "Z" Miters
- Step-up Miters
- Peak / Valley Miters
- Pilaster Caps

Versico

Customer Service

800-558-2162 (Metal-Era)

- Radius Coping

For additional accessory requirements, attach sketches or call manufacturer for assistance.

> SHT# 2 of 2 DATE: 06/06/22

DRN BY: JJC

CKD BY: ____MM

DWG #: 18011-20968

