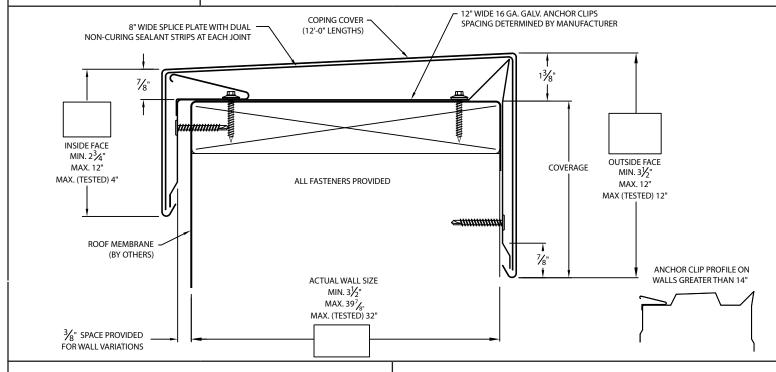


ELEVATE GOLD COPING

TAPERED



APPROVALS*

ANSI/SPRI/FM 4435/ES-1 Test Pressures listed in notes



MIAMI-DADE COUNTY

MATERIAL*

- ☐ 24 Ga. Galv. Steel 22 Ga. Galv. Steel
- ☐.040" Aluminum
- ☐ .050" Aluminum
- ☐.063" Aluminum □ OTHER: _____
- Color: _____
- Finish:
- Substrate: (For Top Fasteners)
- □ Wood If substrate is not given, wood fasteners ☐ Masonry will be provided.
 - ☐ Metal

QUANTITIES

Lineal Feet (12'-0" Lengths)

_____ Outside Miter (90°)

Inside Miter (90°)

Right Endcaps

Left Endcaps

Accessory Type*: ☐ Quicklock (Default) ☐ Welded (Surcharge)

Right Endwall Flashing (Coping Version)

Left Endwall Flashing (Coping Version)

Right Endwall Flashing (Splice Plate Version)

Left Endwall Flashing (Splice Plate Version)

* NOTES

- Oil canning can occur on larger face heights and wall widths; recommend 22 Ga.,.050" or .063" Aluminum for face height over 8" or wall width over 12".
- 24 ga. Galv and .040" Aluminum coping covers available for wall sizes of 3.5" to 24" ONLY
- Unless otherwise noted, fabrication of miters and accessories are furnished standard utilizing a non-penetrating quicklock joint, then factory sealed watertight.
- Welded accessories require a minimum material thickness of .050" Aluminum
- For non-90 miters, see separate print approval
- Product should be installed per provided installation instructions
- ANSI/SPRI/FM 4435/ES-1 test pressures up to 297 psf (Horizontal) and 513 psf (Vertical)

DDC	IECT	INIEO
PRU	JECT	INEC

Project Name:
Architect:
Roofing Contractor:

Project Type:

By selecting this box yo confirmed that dimensionare correct. All	u have verified and ons, sizes, and quantities
products will be installed in strict accordance with	SHT# _1 of _2

Date:

Elevate 26 Century Blvd. Suite 205 Nashville, TN 37214 Contact your local Elevate representative.

printed instructions.

DATE: **03/20/23**

DRN BY:

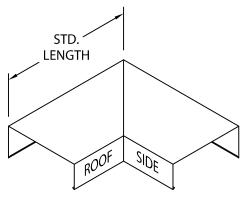
CKD BY: _

DWG #: 13011-33122

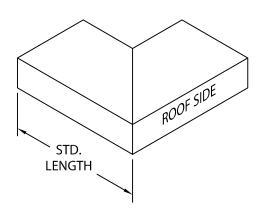


ELEVATE GOLD COPING

STANDARD ACCESSORIES

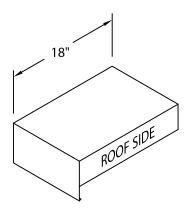


OUTSIDE MITER

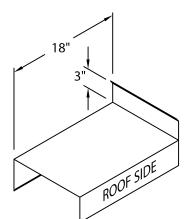


INSIDE MITER

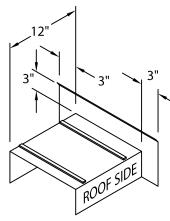
MITER STANDARD LEG LENGTH:
WALL SIZE + 10^{1/8}" = LENGTH



ENDCAP (LEFT HAND SHOWN)



ENDWALL FLASHING
COPING VERSION
(RIGHT HAND SHOWN)



ENDWALL FLASHING
SPLICE PLATE VERSION
(RIGHT HAND SHOWN)
(AVAILABLE ONLY IN
.040" WELDED, PAINTED
TO MATCH COPING)

NOTES

Additional accessories are available including:

- Transition Miters
- Straight Transition Miters
- "T" Miters
- "Z" Miters
- Step-up Miters
- Peak / Valley Miters
- Pilaster Caps
- Radius Coping
- Arched Coping

For additional accessory requirements, attach sketches or call manufacturer for assistance.

Elevate

26 Century Blvd. Suite 205 Nashville, TN 37214 Contact your local Elevate representative. SHT# _2 of _2

DATE: __03/20/23

DRN BY: ___JJC

CKD BY: ___MM

DWG #: __13011-33122