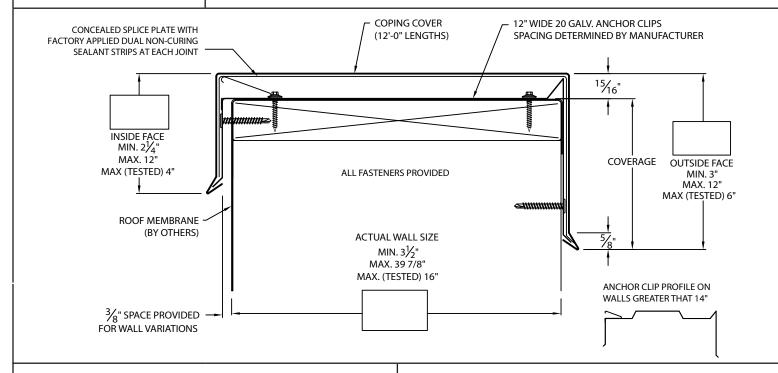


SECUREDGE COPING

FLAT



APPROVALS*

ANSI/SPRI/FM 4435/ES-1 Test Pressures listed in notes



MIAMI-DADE COUNTY

MATERIAL*

- ☐.040" Aluminum
- ☐ .050" Aluminum
- Substrate: (For Top Fasteners) If substrate is not
- given, wood fasteners

Finish:

□ Wood ☐ Masonry

Color: _____

☐ Metal

QUANTITIES

Lineal Feet (12'-0" Lengths)

_____ Outside Miter (90°)

Inside Miter (90°)

Right Endcaps

Left Endcaps

- ☐ 24 Ga. Galv. Steel
- 22 Ga. Galv. Steel

- ☐.063" Aluminum
- will be provided. □ OTHER: _____

Accessory Type*: ☐ Quicklock (Default) ☐ Welded (Surcharge)

_____ Right Endwall Flashing (Coping Version)

Right Endwall Flashing (Splice Plate Version)

Left Endwall Flashing (Splice Plate Version)

Left Endwall Flashing (Coping Version)

Project Type:

* NOTES

watertight

approval

installation instructions

PROJECT INFO

Project Name:

Roofing Contractor:

Architect:

- Oil canning can occur on larger face heights and wall widths; recommend 22

- 24 Ga. and .040" Aluminum covers

available for wall sizes 3.5" to 24" ONLY

- Unless otherwise noted, fabrication of miters and accessories are furnished standard utilizing a non-penetrating

- Welded accessories require a minimum

material thickness of .050" Aluminum

- For non-90 miters, see separate print

- Product should be installed per provided

- ANSI/SPRI/FM 4435/ES-1 test pressures up to 226 psf (Horizontal) and 391 psf (Vertical)

quicklock joint, then factory sealed

over 8" or wall width over 12".

Ga.,.050" or .063" Aluminum for face height

By selecting this box y	ou have verified and
confirmed that dimens	ions, sizes, and quantities
are correct. All	
products will be	

installed in strict accordance with printed instructions.

Date:

Customer Service 866-458-3537 (Metal-Era)

09/17/24 DATE:

DRN BY: JJC

MM CKD BY:

DWG #: 15011-19293

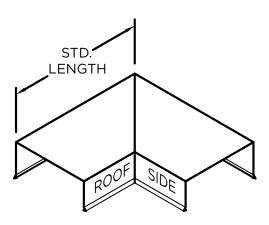


SECUREDGE COPING

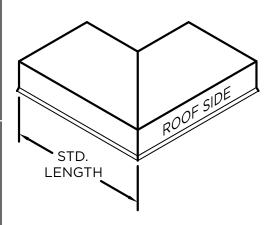
18"

ENDCAP (LEFT HAND SHOWN)

STANDARD ACCESSORIES

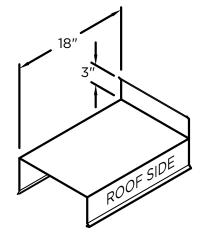


OUTSIDE MITER

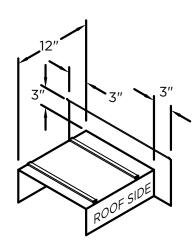


INSIDE MITER

MITER STANDARD LEG LENGTH: WALL SIZE + 9 5/8" = LENGTH



ENDWALL FLASHING
COPING VERSION
(RIGHT HAND SHOWN)



ENDWALL FLASHING
SPLICE PLATE VERSION
(RIGHT HAND SHOWN)
(AVAILABLE ONLY IN
.040" WELDED, PAINTED
TO MATCH COPING)

NOTES

Additional accessories are available including:

- Transition Miters
- Straight Transition Miters
- "T" Miters
- "Z" Miters
- Step-up Miters
- Peak / Valley Miters
- Pilaster Caps
- Radius Coping
- Arched Coping

For additional accessory requirements, attach sketches or call manufacturer for assistance.

Customer Service 866-458-3537 (Metal-Era)

SHT #:	of
DATE:	09/17/24
DRN BY:	11C
CKD BY: _	ММ
DWG #: _	15011-19293
551	J