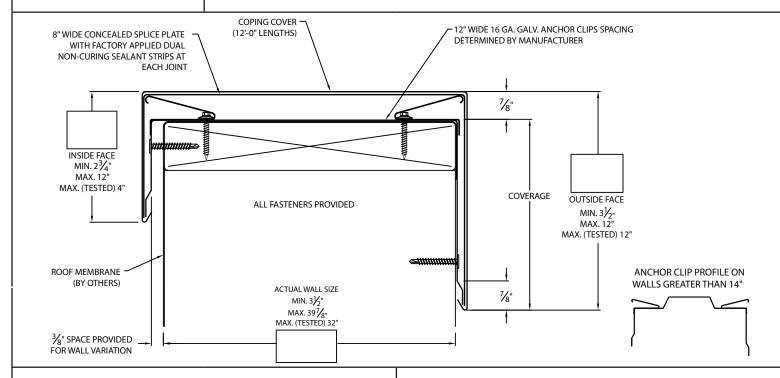


## **ELEVATE GOLD COPING**

**FLAT** 



## **APPROVALS\***

ANSI/SPRI/FM 4435/ES-1 Test Pressures listed in notes



MIAMI-DADE COUNTY

#### **MATERIAL\***

☐ 24 Ga. Galv. Steel

22 Ga. Galv. Steel

☐.040" Aluminum

☐ .050" Aluminum ☐.063" Aluminum

□ OTHER: \_\_\_\_\_

Color: \_\_\_\_\_

Finish:

Substrate: (For Top Fasteners)

□ Wood If substrate is not given, wood fasteners ☐ Masonry will be provided.

☐ Metal

### **QUANTITIES**

Lineal Feet (12'-0" Lengths)

\_\_\_\_\_ Outside Miter (90°)

Inside Miter (90°)

Right Endcaps

Left Endcaps

Accessory Type\*: ☐ Quicklock (Default) ☐ Welded (Surcharge)

Right Endwall Flashing (Coping Version)

Left Endwall Flashing (Coping Version)

Right Endwall Flashing (Splice Plate Version)

Left Endwall Flashing (Splice Plate Version)

#### \* NOTES

- Oil canning can occur on larger face heights and wall widths; recommend 22 Ga.,.050" or .063" Aluminum for face height over 8" or wall width over 12".
- 24 ga. Galv and .040" Aluminum coping covers available for wall sizes of 3.5" to 24" ONLY
- Unless otherwise noted, fabrication of miters and accessories are furnished standard utilizing a non-penetrating quicklock joint, then factory sealed watertight.
- Welded accessories require a minimum material thickness of .050" Aluminum
- For non-90 miters, see separate print approval
- Product should be installed per provided installation instructions
- ANSI/SPRI/FM 4435/ES-1 test pressures up to 297 psf (Horizontal) and 513 psf (Vertical)

#### **PROJECT INFO**

Project Name:
Architect:
Roofing Contractor:
Project Type:

	By selecting this box you have verified and confirmed that dimensions, sizes, and quantities are correct. All	
	products will be installed in strict accordance with printed instructions.	SHT# _1 of _2

#### Elevate

Date:

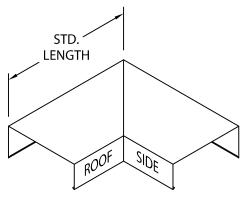
26 Century Blvd. Suite 205 Nashville, TN 37214 Contact your local Elevate representative. DATE: **03/20/23** 

DRN BY: CKD BY: \_\_

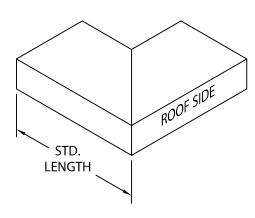


# **ELEVATE GOLD COPING**

STANDARD ACCESSORIES

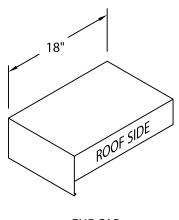


**OUTSIDE MITER** 

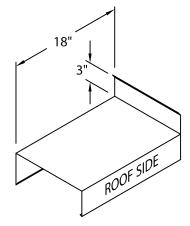


**INSIDE MITER** 

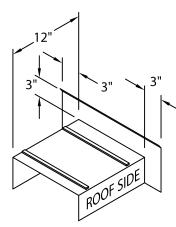
MITER STANDARD LEG LENGTH:
WALL SIZE + 10<sup>1/8</sup>" = LENGTH



ENDCAP (LEFT HAND SHOWN)



ENDWALL FLASHING
COPING VERSION
(RIGHT HAND SHOWN)



ENDWALL FLASHING
SPLICE PLATE VERSION
(RIGHT HAND SHOWN)
(AVAILABLE ONLY IN
.040" WELDED, PAINTED
TO MATCH COPING)

#### **NOTES**

Additional accessories are available including:

- Transition Miters
- Straight Transition Miters
- "T" Miters
- "Z" Miters
- Step-up Miters
- Peak / Valley Miters
- Pilaster Caps
- Radius Coping
- Arched Coping

For additional accessory requirements, attach sketches or call manufacturer for assistance.

#### Elevate

26 Century Blvd. Suite 205 Nashville, TN 37214 Contact your local Elevate representative.