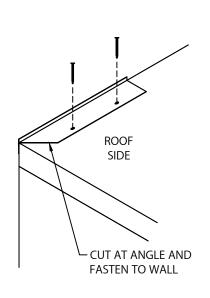
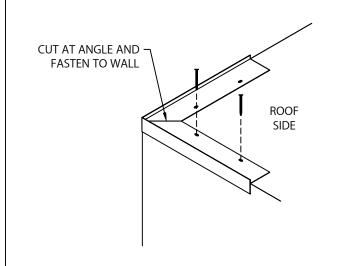
VERSITRIM ELIMINAILER-T METAL ROOF RETROFITS

FLUTE FILL METAL ROOF VERSION INSTALLATION INSTRUCTIONS

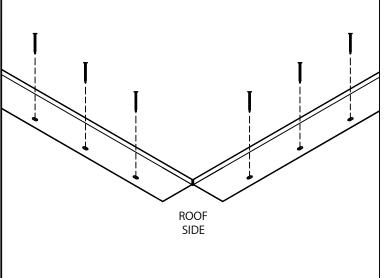




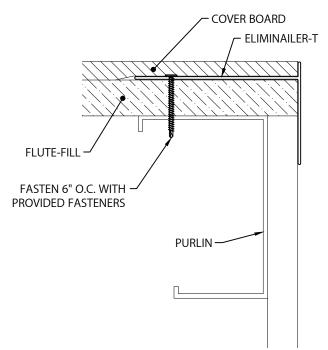
1. OUTSIDE MITER FABRICATION CUT A PIECE OF ELIMINAILER T (ANY LENGTH) ON AN ANGLE. FASTEN TO WALL 6" O.C. AT CORNER WITH PROVIDED FASTENERS.

2. OUTSIDE MITER FABRICATION

CUT A SECOND PIECE OF ELIMINAILER T (ANY LENGTH) ON AN ANGLE TO FORM A COMPLETE MITER. FASTEN TO WALL AT CORNER WITH PROVIDED FASTENERS 6" O.C.



TYPICAL INSTALLATION



3. INSIDE MITERS

NO BAR CUTTING IS NEEDED FOR INSIDE MITERS. SIMPLY BUTT FULL SIZE BARS TIGHT INTO CORNER AND FASTEN TO WALL 6" O.C. WITH PROVIDED FASTENERS.



Customer Service 800-558-2162

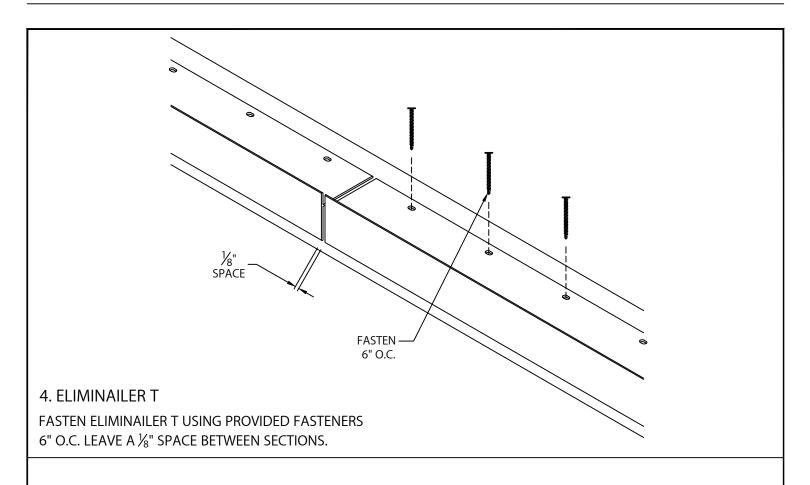
DATE: 04/08/22 DRN BY: MLM

SHT.# 1 OF 2

DWG# 18118-29047 CKD BY: MM

VERSITRIM ELIMINAILER-T METAL ROOF RETROFITS

FLUTE FILL METAL ROOF VERSION





Customer Service 800-558-2162

DATE: 04/08/22 DRN BY: MLM

CKD BY: MM

SHT.#_2_OF_2

DWG# 18118-29047