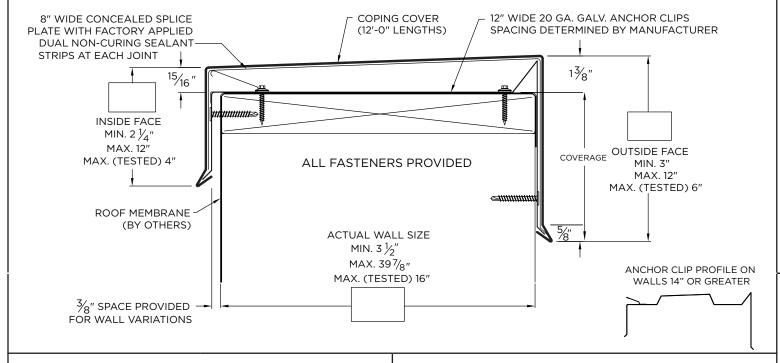


GENFLEX COPING

TAPERED



APPROVALS*

ANSI/SPRI/FM 4435/ES-1
Test Pressures listed in notes



MIAMI-DADE COUNTY

MATERIAL*

- ☐ 24 Ga. Galv. Steel☐ 22 Ga. Galv. Steel☐
- □.040" Aluminum
- .050" Aluminum
- ☐.063" Aluminum
- ☐ OTHER: _____
- Color: _____
- Finish:
- Substrate: (For Top Fasteners)
- If substrate is not given, wood fasteners will be provided.
 - ☐ Metal

QUANTITIES

_____ Lineal Feet (12'-0" Lengths)

_____ Outside Miter (90°)

_____ Inside Miter (90°)

_____ Right Endcaps

__ Left Endcaps

Accessory Type*: □ Quicklock (Default) □ Welded (Surcharge)

_____ Right Endwall Flashing (Coping Version)

Left Endwall Flashing (Coping Version)

Right Endwall Flashing (Splice Plate Version)

_____ Left Endwall Flashing (Splice Plate Version)

* NOTES

- Oil canning can occur on larger face heights and wall widths; recommend 22 Ga.,.050" or .063" Aluminum for face height over 8" or wall width over 12".
- 24 Ga. and .040" Aluminum covers available for wall sizes 3.5" to 24" ONLY
- Unless otherwise noted, fabrication of miters and accessories are furnished standard utilizing a non-penetrating quicklock joint, then factory sealed watertight
- Welded accessories require a minimum material thickness of .050" Aluminum
- For non-90 miters, see separate print approval
- Product should be installed per provided installation instructions
- ANSI/SPRI/FM 4435/ES-1 test pressures up to 226 psf (Horizontal) and 391 psf (Vertical)

PROJECT INFO

Project Name:
Architect:
Roofing Contractor:

Project Type:

By selecting this box yo	
confirmed that dimensic are correct. All products will be installed in strict accordance with printed instructions.	ons, sizes, and quantities SHT# 1 of 2
	DATE: 05/31/23

GenFlex Roofing Systems

Customer Service Phone: 800-558-2162 Fax: 800-373-9156 www.metalera.com/genflex DRN BY: JJC

CKD BY: MM

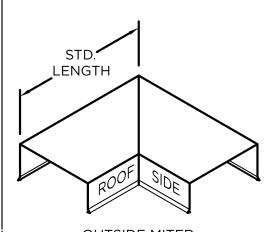
DWG #: 22011-19609

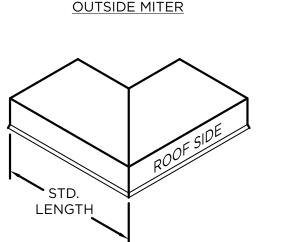
REV: _____J



GENFLEX COPING

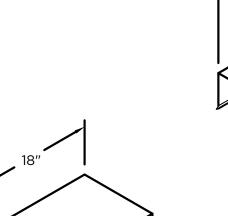
STANDARD ACCESSORIES



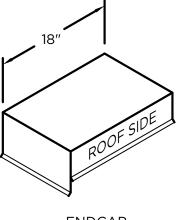


INSIDE MITER

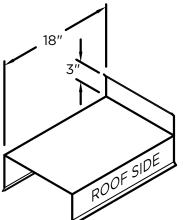
MITER STANDARD LEG LENGTH: WALL SIZE + 9 \(\frac{5}{8}'' = LENGTH \)



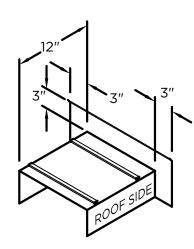
ENDCAP



(LEFT HAND SHOWN)



ENDWALL FLASHING COPING VERSION (RIGHT HAND SHOWN)



ENDWALL FLASHING SPLICE PLATE VERSION (RIGHT HAND SHOWN) (AVAILABLE ONLY IN .040" WELDED, PAINTED TO MATCH COPING)

NOTES

Additional accessories are available including:

- Transition Miters
- Straight Transition Miters
- "T" Miters
- "Z" Miters
- Step-up Miters
- Peak / Valley Miters
- Pilaster Caps
- Radius Coping
- Arched Coping

For additional accessory requirements, attach sketches or call manufacturer for assistance.

> SHT# 2 of 2 DATE: 05/31/23

DRN BY: ____JJC

CKD BY: ___MM

DWG #: 22011-19609

GenFlex Roofing Systems Customer Service

Phone: 800-558-2162 Fax: 800-373-9156 www.metalera.com/genflex