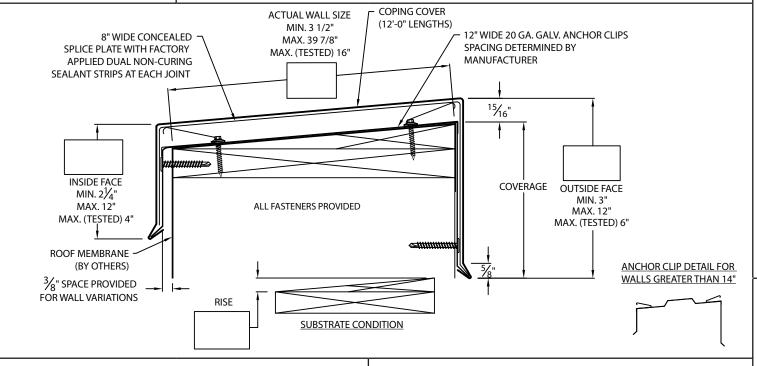


ELEVATE COPING

EXISTING SLOPE

MIAMI-DADE COUNTY



APPROVALS*

ANSI/SPRI/FM 4435/ES-1 Test Pressures listed in notes



MATERIAL*

☐ 24 Ga. Galv. Steel 22 Ga. Galv. Steel

☐.040" Aluminum

☐ .050" Aluminum

☐.063" Aluminum

will be provided. □ OTHER: _____

Finish: Substrate: (For Top Fasteners)

Color: _____

□ Wood If substrate is not given, wood fasteners ☐ Masonry

☐ Metal

QUANTITIES

Lineal Feet (12'-0" Lengths)

_____ Outside Miter (90°)

Inside Miter (90°)

Right Endcaps

Left Endcaps

Accessory Type*: ☐ Quicklock (Default) ☐ Welded (Surcharge)

_____ Right Endwall Flashing (Coping Version)

Left Endwall Flashing (Coping Version)

Right Endwall Flashing (Splice Plate Version)

Left Endwall Flashing (Splice Plate Version)

* NOTES

- Oil canning can occur on larger face heights and wall widths; recommend 22 Ga.,.050" or .063" Aluminum for face height over 8" or wall width over 12".
- 24 Ga. and .040" Aluminum covers available for wall sizes 3.5" to 24" ONLY
- Unless otherwise noted, fabrication of miters and accessories are furnished standard utilizing a non-penetrating quicklock joint, then factory sealed watertight
- Welded accessories require a minimum material thickness of .050" Aluminum
- For non-90 miters, see separate print approval
- Product should be installed per provided installation instructions
- ANSI/SPRI/FM 4435/ES-1 test pressures up to 226 psf (Horizontal) and 391 psf (Vertical)

	_			
пп	$\boldsymbol{\frown}$	IC <i>C</i> T	INFO	

Project Name:				
Architect:				
Roofing Contractor:				

Project Type:

	By selecting this box you have verified and confirmed that dimensions, sizes, and quantities are correct. All						
	products will be installed in strict accordance with	SHT#	1	of 2			
	printed instructions.		~= /				

Elevate

Date:

26 Century Blvd. Suite 205 Nashville, TN 37214 Contact your local Elevate representative. DATE: 05/31/23 DRN BY: JJC

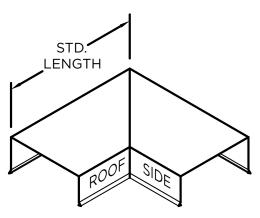
CKD BY:

DWG #: 13011-19322

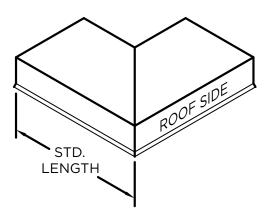


ELEVATE COPING

STANDARD ACCESSORIES

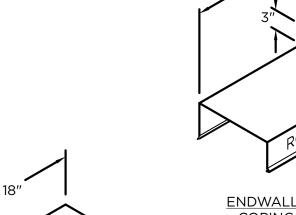


OUTSIDE MITER



INSIDE MITER

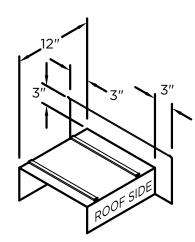
MITER STANDARD LEG LENGTH: WALL SIZE + 9 $\frac{5}{8}$ " = LENGTH



ENDCAP (LEFT HAND SHOWN)

ENDWALL FLASHING
COPING VERSION
(RIGHT HAND SHOWN)

18"



ENDWALL FLASHING
SPLICE PLATE VERSION
(RIGHT HAND SHOWN)
(AVAILABLE ONLY IN
.040" WELDED, PAINTED
TO MATCH COPING)

NOTES

Additional accessories are available including:

- Transition Miters
- Straight Transition Miters
- "T" Miters
- "Z" Miters
- Step-up Miters
- Peak / Valley Miters
- Pilaster Caps
- Radius Coping
- Arched Coping

For additional accessory requirements, attach sketches or call manufacturer for assistance.

Elevate

26 Century Blvd. Suite 205 Nashville, TN 37214 Contact your local Elevate representative.

SHT# 2	of _2		
DATE: 05/31/23			
DRN BY:	JJC		
CKD BY: _	MM		
DWG #: _	13011-19322		
pe\/·	ı		